

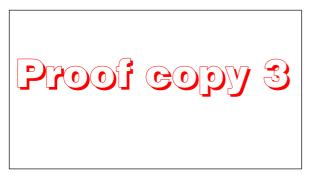
National Assembly for Wales SD6 Room 2-002, Cathays Park, Cardiff CF10 3NQ Telephone No. 02920 825082/02920 825047 (English/Cymraeg) Fax: 0292082 5350 e-mail: stats.agric@wales.gsi.gov.uk

Cynulliad Cenedlaethol Cymru The National Assembly for Wales

If there are any amendments or corrections to your name and/or address, please write them in this box.

ha

V2



Holding Number:

Recorded holding area:

# Agricultural and Horticultural Census JUNE 2002

## 1. Ownership of land and area of holding

This page must be completed unless ALL land has been sold/let out for 365 DAYS OR MORE – you need only complete sections 2 and 19 and return this form to us. If ALL land is let out for 364 DAYS OR LESS (agreement must include 5 June) you need to complete this page, section 19 and return the form to us.

a'r adran ar y rhif uchod,

neu ticwch blwch V2

Mae yna ffurflen Gymraeg ar gael hefyd. Os hoffech gopi, cysylltwch

## Please give all areas you farm to the nearest 0.1 hectare

		Hectares	
<b>Land owned</b> Exclude land let out for 365 days or more	H2	•	
Land rented in for 365 days or MORE		+	
Full Agricultural Tenancy (Agricultural Holdings Act 1986)	H3	•	
Farm Business Tenancy (Agricultural Tenancies Act 1995)	H4	•	
Other arrangement	H5	•	
TOTAL area of holding		=	
If area entered does not agree with recorded holding area printed above please complete Section 2	H1	•	
Land rented IN for 364 days or LESS		+	
Farm Business Tenancy (Agricultural Tenancies Act 1995)	H8	•	Agreement MUST
Other arrangement	H9	•	include 5 June 2002
Land LET OUT for 364 days or LESS		-	
Farm Business Tenancy (Agricultural Tenancies Act 1995)	H6	•	Agreement MUST
Other arrangement	H7	•	include 5 June 2002
TOTAL area farmed by you	H10	= •	Please account for this figure at sections 3 to 9

## **Conversion tables**

The following tables provide approximate equivalents for use in completing your return

	Acres to Hectares					Squ	are feet f	o square	metres			
Acres	1/4	1/2	3/4	1	10	100	1000	Square feet	10	50	100	1000
Hectares	0.1	0.2	0.3	0.4	4	40.5	404.7	Square metres	1	5	9	93

## 2. Changes in land area

#### SEASONALLY let land being given up or taken over for 364 days or less should be recorded in Section 1 on page 1 NOT in this Section

recorded	<b>It total</b> urrent total area at H1 is differ holding area on the front of t a in the box opposite and give	his forn	n, enter the co	rrect	J99 •
Area o	f land given up		Day Month	Year	If land given up is officially designated as
	Date of change	. J1			Less Favoured, please record areas here Severely
	For non-agricultural use	. J2	•	•	disadvantaged J6 •
	Land sold/transferred out	. J3	•	•	Disadvantaged J7
For farming by others	Farm Business Tenancy	. J4	•	•	land
	Let out under another tenancy agreement	. J5		•	Land let out under an agreement for 364 days or less should be entered at box H6 and/or H7 NOT entered here.
Name and of new oc					If land is given up please complete this box. If necessary continue on a separate sheet and tick this box
Holding n	umber				
Area of	land taken over		Day Month	Year	If land taken over is officially designated as
	Date of change	. J8			Less Favoured, please record areas here Severely
	From non-agricultural use	. J9		•	disadvantaged J13 •
Previously	Land bought/transferred in	. J10	•	•	Disadvantaged 114
farmed by	Farm Business Tenancy	. J11	•	•	
others	Rented in under another tenancy agreement	. J12		•	Land rented under an agreement for 364 days or less should be entered at box H8 and/or H9 NOT entered here.
Name and of previou	l address s occupier				If land is taken over please complete this box. If necessary continue on a separate sheet and tick this box
Holding n	umber				
SS/918 (3/02)			2		Proof Copy S

- In Sections 3 to 8 on pages 3 to 5 include under the appropriate crop any area of headland and ditches land (other than bare fallow, Box A32) being prepared for sowing or planting, together with land already sown on 5 June 2002, and crops sown for seed. In the case of mixed croppings, divide the total area occupied amongst the crops grown.
- SEASONALLY LET LAND Include crops grown on land seasonally RENTED in. Exclude crops grown on land seasonally LET out.
- SET-ASIDE AND GRASSLAND Exclude from this Section. Include at Section 9, page 6.

## 3. Arable crops and fallow

Cereals for combining	He	ctares	
-	A1	•	
Wheat	A2		
Winter barley			
Spring barley	A3	•	
Oats	A4	•	Mixed corn - Box A5. Include mixtures of
Mixed corn	A5	•	grain crops with other grain or peas, beans etc. sown together and intended fo
	A6	•	combining.
Rye	A7	•	<b>Triticale - Box A7. Include</b> mixtures of grai crops with other grain or peas, beans, etc
Triticale			sown together and intended for combining
Cash roots Potatoes already harvested or	410		
intended for harvesting <b>by</b> 31 July	A10	•	Potatoes - Boxes A10 and 11. All crops including seed.
Potatoes intended for	A11	•	All crops including seed.
harvesting after 31 July			
Sugar beet - (not for stock feeding)	A12	•	
Crops for stock feeding			<b>Turnips and Swedes</b> for huma consumption should be included in th
Turnips and swedes	A15	•	Vegetable Section at Box B21.
Fodder beet and mangolds	A16	•	Crops for stock feeding - Box A18. Includ
Kale, cabbage, savoy,	A17	•	all crops (including whole crop cereals <b>except</b> peas for harvesting dry and maiz
kohlrabi and rape			which should be included below at Boxe A22 and A23 respectively.
All other crops used for stockfeeding.	A18	•	Details of other crops for stockfeeding
Other crops	A21	•	Details of other crops for stockleeding
Field beans			• •
Peas for harvesting dry	A22	•	•
	A23	•	•
Maize			
Oilseed rape - winter ( <b>not</b> on set-aside)	A24	•	Maiza Roy 433
Oilseed rape - spring	A25	•	Maize - Box A23. Include maize for stock feeding.
( <b>not</b> on set-aside)			
Flax eligible for flax area aid ( <b>not</b> on set-aside)	A26	•	
Linseed ( <b>not</b> on set-aside)	A27	•	
	100		
Hops	A28	•	Please specify other ARABLE crops (exclude vegetables and grass)
Area of other <b>ARABLE</b> crops <b>not</b> mentioned above	A31	•	← •
Bare fallow ( <b>not</b> on set-aside)	A32	•	•
TOTAL arable crops and bare			
fallow (not on set-aside)	A99	•	

Proof copy

# 4. Vegetables and salads grown for human consumption

		Hectares	
Broad beans	B1	•	
Runner beans	B2	•	
French beans	B3	•	
Picked green peas	B4	•	Peas - Boxes B4 and B5. Exclude peas for
Vining peas for processing (e.g. freezing or canning)	R5	•	harvesting dry which should be included at Box A22.
All other vegetables and salad			
grown in the open for human consumption	B21	•	
TOTAL supertubles and	DOO		
TOTAL vegetables and salads grown in the open	B99	•	

## 5. Fruit

		Hectares	<b>Commercial orchards - Box C1.</b> Enter the total 'field' area as opposed to 'tree' area.
Commercial orchards (i.e. from which fruit is sold)	. C1	• •	<ul> <li>Include:          <ul> <li>'Pick your own' sales and sales for juicing or other processing;</li> </ul> </li> </ul>
Orchards not grown commercially (i.e. no fruit is sold for any purpose)	C2	• 4	<ul> <li>young trees not yet producing fruit commercially.</li> </ul>
	•		<b>Exclude</b> • fruit stock (this should be entered at Box D10)
			Non-commercial orchards - Box C2.
			Enter the total 'field' area as opposed to 'tree' area.
Strawberries	C5	•	Strawberries - Box C5.
Raspberries	C6	•	<b>Include:</b> • grown in the open and under cloches, low tunnels or
Blackcurrants	C7	•	French/Spanish tunnels; <b>Exclude:</b> • strawberries for runner
	C8	•	production which should be included at Box D10;
Gooseberries	C9		<ul> <li>strawberries grown in glasshouses or walk through polythene tunnels which</li> </ul>
Blackberries	•		polythene tunnels which should be included at Box F1.
Wine grapes	. C10	•	
Other small fruit	C11	•	
	<b>C</b> 99		
TOTAL orchards, small fruit and grapes			


Proof copy 3

## Please give all areas grown to the nearest 0.1 hectare or square metre

## 6. Hardy nursery stock, bulbs and flowers grown in the open

		Hectares	
Christmas trees	D6	•	
Perennial herbaceous plants not cut for flowers	D8	•	
Other hardy nursery stock and mixed areas	D10	•	
Bulbs and flowers grown <b>in the open</b>	D13	•	Bulbs and flowers - Box D13 Include aquatic plants
TOTAL hardy nursery stock and bulbs and flowers grown in the open	D99	•	

## 7. Container grown nursery stock grown in the open



## 8. Glasshouse, plastic covered structures and protected crops

<ul> <li>fixed c and ar</li> <li>mobile by mo</li> <li>Exclude: lights,</li> </ul>	re tall enough for people t e structures (give area actua oving structures around). cloches, low plastic tunne <b>ive floor space NOT benche</b>	ally covered, <b>not</b> the area which could be covered els and French/Spanish tunnels.
Area used for vegetables, salad and fruit Area used for flowers and foliage for cutting and all other plants	F2 m	Box F2
Glasshouse NOT in use on 5 June 2002		
Area used previously in 2002 or expected to be used in 2002 Area which has not and will not be used in 2002	E6 m	
TOTAL area of glasshouse and plastic covered structures	<b>F98</b> m	1 <sup>2</sup>
TOTAL glasshouse area in hectares (ha)	<b>F99</b> •	ha <b>Box F99</b> Divide square metres in F98 by 10,000 to convert to hectares.
CSS/918 (3/02)	5	Proof copy 3

# 9. Grassland, Set-aside and other types of land include clover, sainfoin, lucerne and areas for hay

	Hectare	s	
Grass sown in 1998 or later	G1	•	<b>Grassland - Boxes G1 and G2. Include</b> land actively farmed for grazing, conserved forage for livestock feed or herbage seed.
All other grassland ( <b>not</b> rough grazing) Rough grazing where you have sole rights	G2 G5	•  €¦ •  €	All other grassland (not rough grazing) - Box G2 Include Countryside Stewardship land here
■ All Set-aside	G8		Rough grazing - Box G5. Include mountain, heath, moor, down or
Industrial oilseed arape on set-aside apring	G9	•	other rough land used for grazing where you have sole grazing rights. <b>Exclude</b> common grazing, woodland
Industrial linseed grown on set-aside	G10	•	grazing and marshland. Set-aside - Box G11. Include short rotation
All other set-aside area	G11	• •	coppice and trees planted under woodland schemes on set-aside land
■ Woodland Grazed, ungrazed and coppice	G14	<u>·</u>	Woodland - Box G14 Include woodland used for commercial or amenity purposes, trees planted under a
Other land     All other land not covered	G17	•	farm woodland scheme, woodland used for grazing. <b>Exclude</b> orchards and set-aside land.
TOTAL grassland, set-aside and other types of land	G99		Other land - Box G17 Include land converted to recreational uses or for non-agricultural use. Paths, roads, yards, buildings, ponds, etc.

## 10. Miscellaneous

Mushrooms Have you grown mushrooms for commercial purposes in the past 12 months?	. R1 Yes 1 No 2				
■ January vegetables, flowers and bulbs Do you expect to have more than 2 hectares of vegetables, flowers and/or bulbs in the 2002/2003 growing season?					
■ Grass grown for seed What area of your grassland do you expect to harvest for seed this year? (Already included at G1 and/or G2)	R3 • ha				
Irrigation What is the total area of all outdoor crops which you are able to irrigate this year (exclude liquid manure spreading)?	R4 • ha				
<ul> <li>Livestock feeding</li> <li>Have you fed cereals to your livestock in the past year or do you intend to feed cereals to your livestock over the coming year?</li></ul>					
If YES please tick the appropriate boxes:         R6       Cattle and calves       R7       Pigs       R8       Fowls, Turkeys,	etc. R9 Sheep				
Cover crops (excluding game cover (which is entered at A31)) Established soon after autumn harvest, can be grown before spring crops, not for harvesting or grazing, but solely to reduce nitrate loss or protect the soil during the autumn or winter months. On what area of your land (including set-aside) were crops (e.g. rape, rye, mustard) grown?					
<ul> <li>Organic production</li> <li>Is any of your production organic (including in conversion)</li> </ul>	R11 Yes 1 No 2				
CSS/918 (3/02) 6	Proof copy 3				

## 11. Cattle

#### If you are completing returns for more than one holding, NEVER include an animal on more than one census return.

#### Include:

- any stock on the holding at the start of census day including those waiting for collection after being sold;
- stock you are grazing on common land;
- stock in transit/sent to market on census day;
- stock on land that you rent in for 364 days or less from another person.

#### Exclude:

- any stock purchased on census day;
- any of your stock being managed for you on another holding or on marshes. Such animals should be returned by the occupier of the holding or by the marshman representing the occupier of the land;
- any stock on land that you seasonally let out for 364 days or less to another person.

#### **Dual purpose cattle:**

• where cattle are used for producing milk **and** rearing beef, put cattle in category according to main use.

#### Ages

• These are needed to meet EU requirements - please make your best estimates.

Proof copy

Dairy females Heifers in first calf Other females intended for dairy herd replacement	All cows and heifers that have calved { (2 years and over) (1-2 years) { (2 years and over) (1-2 years)	K2           K3           K4	<b>←</b>	<ul> <li>Box K1 <ul> <li>Dairy females</li> <li>include:</li> <li>cows in calf</li> <li>cows in milk</li> <li>cull cows</li> <li>heifers that</li> <li>have calved</li> </ul> </li> </ul>
<b>Beef females:</b> Heifers in first calf Other females intended for beef herd replacement	All cows and heifers that have calved $ \left\{\begin{array}{l} (2 years and over) (1-2 years)  \left\{\begin{array}{l} (2 years and over) (1-2 years) \end{array} $	K7 K8	<b>↓</b>	Box K6 Beef females include: • cows in calf • cows in milk • cull cows • heifers that have calved
<b>Bulls</b> For service	{ (2 years and over)	K11 K12		Boxes K13 and K14
<b>Other cattle OVER</b> Females intended	1 year ( (2 years and over)	K13		Other cattle ove 1 year: exclude cu
	{ (1-2 years)	K14		cows
for slaughter Other male cattle over 1 year	<pre>{ (2 years and over) (1-2 years) { (2 years and over) (1-2 years)</pre>	K15		'
for slaughter Other male cattle	{ (2 years and over)	K15 K16 K17 K18		- cows - Boxes K15 and K1 Other cattle ove 1 year: exclude bul

# 12. Pigs (include outdoor pigs)

# If you are completing returns for more than one holding, NEVER include an animal on more than one census return and NEVER include an animal in more than one category

#### Notes for Sections 12 and 13

#### Include:

- stock on the holding at the start of census day including those waiting for collection after being sold;
- stock in transit/sent to market on census day;
- stock on land that you rent in for 364 days or less from another person.

#### Exclude:

- any stock purchased on census day;
- any of your stock being managed for you on another holding;
- any stock on land that you seasonally let out for 364 days or less to another person.

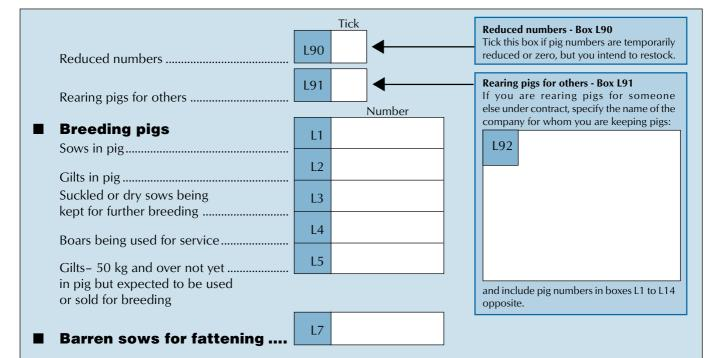
#### Weights:

• these categories are needed to met EU requirements – please make your best estimates.

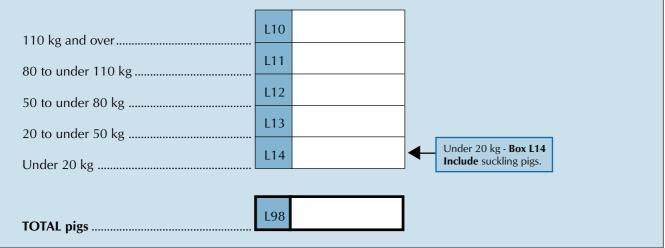
#### Stock count

• You may base figures on the stock count at the end of May if this is more convenient.

Proof Copy 3



#### ■ All other pigs in the liveweight groups shown (provide best estimates of weights)



# 13. Sheep (see Notes under 12 on previous page)

If you are completing returns for more than one holding, NEVER include an animal on more than one census return and NEVER include an animal in more than one category.

Breeding sheep 1 Year and or	ver Number	
Intended for <b>further breeding</b>	M1	Ewes and shearlings present on 5 June 2002 that have produced
Intended for <b>slaughter</b>	M4	lambs between 2 June 2001 and 5 June 2002.
<b>Female sheep (1 year and over)</b> not yet used for breeding, already put, or to be put to the ram in 2002	M7	
Rams for service (1 year and over)	M9	
Other sheep and lambs NOT a	already entered abo	ove
Other sheep (1 year and over) - female	M13	
Other sheep (1 year and over) - male)	M14	
Lambs (under 1 year)	M17	
TOTAL sheep and lambs	M98	

## 14. Fowls and other poultry

Include stock grazing on common land.

Exclude stock being grazed or managed for you on another holding.

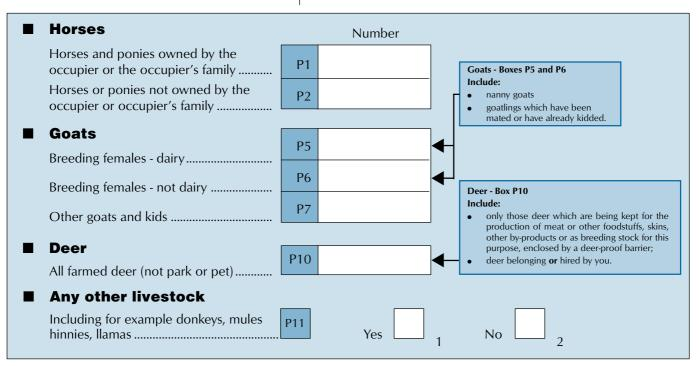
-33

Empty poultry sheds	Tick	<b>Empty poultry sheds - Box N1</b> If you usually keep poultry but all your sheds were empty on 5 June 2002 due to your turnround cycle.
	ıde any bird in more than C	ONE category
Hens and pullets kept for producing eggs for eating	Number	]
Growing pullets up to point of lay	. N2	Birds in laying flock - Box N3 Include those in moult.
Birds in laying flock	. N3	Of which:
Fourie for breading		N31 Laying cages (intensive)
Fowls for breeding     Layer breeders		N32 Barn including deep litter and perchery
Broiler breeders	. <u>N6</u>	N33 Free range
Cocks and cockerels	. N7	Layer and broiler breeders -
<ul> <li>Broilers</li> <li>Broilers (table chicken)</li> </ul>	. N10	Boxes N5 and N6. Include Grandparents and growing pullets.
Total fowls	N97	
Other poultry	N13	
Ducks	. N14	
Turkeys	N15	All other birds - Box N16
All other birds	. N16	• Include guinea fowl, ostriches, etc.
CSS/918 (3/02)	9	Proof copy 3

# 15. Other livestock

**Include** stock grazing on common land.

Exclude stock being grazed or managed for you on another holding.



## 16. People working on the holding (remember to include yourself) Count yourself and each person once only Part-time is less than 39 hours per week.

#### Include:

- all persons normally engaged in agricultural or horticultural work on the holding on 5 June 2002;
- those who are **normally** employed but have not attended on 5 June 2002 due to ill health, holiday, bad weather etc.
- those who are regular employees but whose routine does not involve working on the 5 June 2002;
- youth trainees on official schemes.

#### **Exclude:**

• prison inmates and students working on college farms.

#### **CONTRACT WORK**

- Include as regular paid workers individuals you employ for most of the year on this holding who are working on a contract basis on another holding on 5 June 2002. N.B. Gang labour is treated separately.
- **Exclude** individuals employed by others but working on your holdings on a contract basis on 5 June 2002.

# AGRICULTURAL/HORTICULTURAL WORK

- **Includes** managerial, supervisory and office work, preparation and marketing of produce and maintenance (ditching, etc.).
- Excludes gardeners, groundsmen, gamekeepers, grooms, farm shop workers, sales assistants in garden centres, domestic staff in the farmhouse, school children and work on capital investments (i.e. on new buildings, new equipment).

leod goold

#### Status of the holding Other holdings Are there any other holdings in Is the responsibility for running the holding taken the same occupancy/partnership? by an agent, estate, limited company or an institution (hospital, church, school, prison etc.)? (If a person works on more than one holding in the same occupancy/ partnership it would be helpful if they could be recorded against the (An agent who only completes the form but does not holding on which they spend most of their time.) take part in the running of the holding should tick 'NO'.) Q1 Yes No Q3 2 Yes No 2 If YES please list the holding numbers of the other holdings If YES please now complete: in the group (you only need to do this on one form): • Questions Q17 to Q36, Q38, Q37 and Q98. If NO please now complete: • Questions Q5 to Q36, Q38, Q37 and Q98.

# 16. People working on the holding (remember to include yourself) (cont)

#### Details of principal farmers, spouses and business partners

Working on the holding include people involved in the daily operations of the holding.

		Ma	le		Female			
Please enter <b>number</b> in each category	Full-time		Part-time (less than 39 hours)		Full-time		Part-time (less than 39 hours)	
<b>All</b> principal farmers and spouses, etc	Q5		Q6		Q7		Q8	
Other farmers, partners, directors and spouses	Q9		Q10		Q11		Q12	

#### Details of other workers (NOT included above)

	Male			Female							
Please enter <b>number</b> in each category	Full-time 39 hours)		(less than		Full-time 39 hours						
Salaried managers	Q17		Q18		Q19		Q20		◀	Normally salaried and paid monthly - may have profit sharing agreements.	
Regular workers: Paid	Q21		Q22		Q23		Q24		◀	<b>Include</b> both paid and unpaid (e.g. family and non-family workers) who are	
Regular workers Unpaid	Q25		Q26		Q27		Q28		◀	normally employed for some part of each month throughout the year and for more than 20 weeks in total.	
Casual workers	Q29		Q30		Q31		Q32		◀	Employed for part of the year only; usually for less than 20 weeks.	
Gang labour	Q33		Q34		Q35		Q36		₹	Employment must include 5 June 2002. Family and non-family.	
										Workers provided by a gang master responsible for recruiting and paying	

#### Total labour (total of boxes Q5 to Q36) .....



them. He/she should advise on the

numbers. Employment must include 5

Proof Gopy 3

June 2002.

Do you expect to employ casual or gang labour for any length of time during any of the following months? (tick all that apply)

Q50	July-September 2002	Q51	October-December 2002	
Q52	January-March 2003	Q53	April-June 2003	

#### Contract labour

**Include** self employed people or people employed by a third party (e.g. relief agencies).

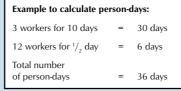
**Exclude** unpaid work under mutual aid arrangements, agricultural accountancy work, gang labour and consultancy work.

Has any contract labour been engaged on the holding in the last 12 months?



If **YES** estimate the total number of person working days worked by contract labour during the last 12 months .....

No



Q37

2

# 17. Non-Agricultural activity

Please tick a box beside any of the commercial enterprises listed which you run on this holding

■ Contracting/ Haulage	Sport/ Recreation	Processing/Food manufacturing
On farm services	Equestrian	Animal products S13
Off farm services S2	Fishing S7	(e.g. dairy products).
Tourism	Shooting S8	Arable products (e.g. crops/veg/fruit) S14
Camping/ S3 Caravanning	Golf \$9	Any other S15
Self catering	Other S10	Please list any other activities here:
Services (e.g. B&B) S5	■ Direct sales	,
	Farm shops S11	
	Other (e.g. PYO) S12	

### 18. Any other comments

Please use this space to provide any information you feel may be of interest to us. For example, if there are any major changes in farming activity since last year, a simple explanation here may avoid the need for us to trouble you further.

### 19. Declaration

(Before signing this declaration, please check that the appropriate entries have been made on all pages.)

Once we have received your form we load the details onto our computer system where it is checked for anything unusual (e.g. complete change in activity from your previous return). Data is then processed by our Statisticians, combined with other returns and published as part of the results.

We know you will only continue returning forms if you are confident that we respect the confidential nature of the data you supply. Details of your return are not disclosed outside this division of the National Assembly for Wales except in accordance with the provisions of Section 3(2) of the Agricultural Statistics Act 1979.

I declare the information I have given in this return is correct and complete to the best of my knowledge and belief.
Signature Name (please print)
Telephone No.       T
e-mail address if applicable
Ε
In the future we aim to offer everyone the option of completing electronic census/survey forms. Please tick this box if you would like to complete electronic forms

Could you please indicate the approximate length of time taken to complete this form Proof copy 3

minutes